

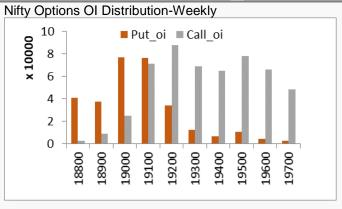
# **Daily Derivative Report**

06<sup>TH</sup> Nov 2023

Nifty Futures	View
Nifty Active Futures	19304.00
Nifty Active Futures OI	1,12,97,400
Change in OI	-407500
Premium / Discount	73.00
Inference	Short Covering

Volatility							
India VIX Index	10.88						
Nifty ATM Call IV	11.73						
Nifty ATM Put IV	8.39						
PCR Index Options	0.96						
PCR F&O Total	1.01						

BankNifty Futures	View
E	43509.00
BankNifty Active Futures OI	23,83,650
Change in OI	-154560
Premium / Discount	191.00
Inference	Short Covering



#### **HIGHLIGHTS:**

Nifty futures yesterday closed at 19304 on a positive note with 3.48% Decrease in the open interest indicating Short Covering

Nifty Futures yesterday closed at a premium of 73 points compared to it's previous day premium of <u>106</u> points.

BankNifty yesterday closed at 43509 on a positive note with 6.09% Decrease in open interest indicating Short Covering

BankNifty Futures yesterday closed at a premium of 191 points compared to its previous day premium of 303 points.

### In Yesterday Trading Session FII's

Bought Index Futures to the tune of 1022 CR,

Sold Index Option worth 5797 CR

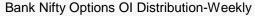
Bought Stock Futures to the tune of 2389 CR

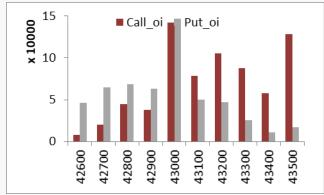
Net Sellers in the derivative segment to the tune of 2372 crores.

While in Cash Segment

FII Sold 12 CR & DII Bought 403 CR

India VIX index is at 11.73 v/s 11.08 ATM CE IV 11.73 & PE IV 8.39





Yesterday Index options PCR is at 0.96 as compared to 0.89

Nifty Put options OI distribution shows that 19100 has highest OI concentration followed by 19000 & 18800 which may act as support for current expiry.

Nifty Call strike 19200 followed by 19500 witnessed significant OI concentration and may act as resistance for current expiry.

BankNifty Put options OI distribution shows that 43000 has highest OI concentration followed 42700 which may act as support for current expiry.

BankNifty Call strike 43000 followed by 43500 witnessed significant OI concentration and may act as resistance for current expiry.

**SECURITIES IN BAN PERIOD: GNFC** 

### Stock Futures - Long Build

Symbol	Fut Price	% Chg	Open Interest	% Chg
MCX	2339.05	2.44%	2409600.00	20.22%
GNFC	695.50	0.94%	11876800.00	12.78%
COROMANDEL	1040.45	0.52%	1640100.00	9.33%
PERSISTENT	6182.55	1.49%	1577225.00	9.27%

### Stock Futures - Short Build Up

Symbol	Fut Price	% Chg	Open Interest	% Chg
SIEMENS	3349.70	-3.01%	2441525.00	12.31%
PETRONET	200.90	-0.77%	32544000.00	11.62%
TVSMOTOR	1587.70	-1.06%	7212800.00	9.19%
LTIM	5093.15	-1.65%	1491900.00	8.77%



# Nifty 50 Open Interest (OI) Dashboard

HIGHES	ST OPEN INTER	REST IN NIFT	Γ <u>Υ 50 – STC</u>	CKS CE & P	<u>E</u>
NIFTY 50	CE STRIKE	CE OI	СМР	PE Strike	PE OI
ADANIENT	2300	1097400	2243	1900	552600
ADANIPORTS	800	1658400	799.95	800	1193600
APOLLOHOSP	5500	153500	5172.45	5100	172000
ASIANPAINT	3200	457800	2987.15	2800	335200
AXISBANK	1000	3111250	991.8	950	1021250
BAJAJ-AUTO	5400	183375	5385.75	5000	112500
BAJAJFINSV	1600	724500	1544.55	1500	342500
BAJFINANCE	7500	562875	7457.95	7500	339500
BHARTIARTL	930	5927050	933	850	2059600
BPCL	365	3353400	362.45	350	1886400
BRITANNIA	4600	423000	4555.65	4500	171800
CIPLA	1250	558350	1212.75	1200	439400
COALINDIA	320	6436500	313.3	290	4271400
DIVISLAB	3600	194400	3367.25	3200	131800
DRREDDY	5500	205375	5294.7	5000	90375
EICHERMOT	3500	135275	3437.3	3400	144025
GRASIM	2000	327750	1902.2	1800	160075
HCLTECH	1290	1514100	1271.9	1200	552300
HDFCBANK	1500	6983350	1490.55	1400	3196050
HDFCLIFE	650	931700	624.45	600	445500
HEROMOTOCO	3200	620400	3108.65	3100	228000
HINDALCO	500	2016000	477.95	450	1160600
HINDUNILVR	2500	618300	2514.6	2500	489600
ICICIBANK	950	3656800	936.65	900	2452800
INDUSINDBK	1500	1704000	1458.75	1400	1161000

HIGHE	ST OPEN INTE	REST IN NIF	TY 50 - STC	CKS CE & P	<u>E</u>
NIFTY 50	CE STRIKE	CE OI	CMP	PE Strike	PE OI
INFY	1400	2729600	1397.15	1400	776000
ITC	450	5868800	435.05	440	2558400
JSWSTEEL	800	832275	749.25	750	642600
KOTAKBANK	1800	1473200	1740.55	1700	808400
LT	3000	1468800	2926.5	2900	632100
LTIM	5300	137550	5148.05	5000	74250
M&M	1500	885500	1475.15	1500	574700
MARUTI	11000	826800	10296.95	10000	161550
NESTLEIND	25000	29320	24145.5	24000	32200
NTPC	235	24264000	235	235	4590000
ONGC	190	21136500	189.6	185	3014550
POWERGRID	210	4021200	203.7	200	3654000
RELIANCE	2400	4535500	2326.85	2300	1707500
SBILIFE	1360	1104000	1337.2	1300	189750
SBIN	600	12852000	580.95	550	4204500
SUNPHARMA	1150	3094000	1143.5	1100	1369200
TATACONSUM	950	823500	918.9	880	599400
TATAMOTORS	700	9717075	650.95	620	3237600
TATASTEEL	120	18876000	118	115	12281500
TCS	3400	1225525	3371.25	3400	717850
TECHM	1200	850200	1137.1	1100	589800
TITAN	3300	645750	3285.65	3100	478875
ULTRACEMCO	8800	68000	8546.6	8000	44400
UPL	600	2642900	553.05	500	1734200
WIPRO	400	4918500	385.75	400	1435500

# Participant wise Change in Open Interest for Today.

FII	TODAY	PREV DAY	NET	Net 1 Day Ago	DII	TODAY	PREV DAY	NET	Net 1 Day Ago
INDEX FUT	13004	-13529	-142106	-155110	INDEX FUT	-251	335	7181	7432
INDEX CALL	-39916	-137336	-86144	-46228	INDEX CALL	0	0	0	0
INDEX PUT	-49850	-131246	105483	155333	INDEX PUT	5112	188	73502	68390
STK FUT	33480	24047	-100230	-133710	STK FUT	4577	-3928	-1781810	-1786387
CLIENTS	TODAY	PREV DAY	NET	Net 1 Day Ago	PRO	TODAY	PREV DAY	NET	Net 1 Day Ago
CLIENTS INDEX FUT	<b>TODAY</b> -11170	<b>PREV DAY</b> 16323	<b>NET</b> 116833	Net 1 Day Ago 128003	PRO INDEX FUT	TODAY -1583	PREV DAY -3129	<b>NET</b> 18092	<b>Net 1 Day Ago</b> 19675
				, ,	_	_			, ,
INDEX FUT	-11170	16323	116833	128003	INDEX FUT	-1583	-3129	18092	19675

### Inference:

Bought 13,004 Lots of Index Future, Sold 39,916 Lots of Index Calls, Sold 49,850 Lots of Index Puts, Bought 33,480 Lots of Stock Future,

## **Daily Derivative Report**

06<sup>TH</sup> Nov 2023

#### Disclosures:

The following Disclosures are being made in compliance with the SEBI Research Analyst Regulations 2014 (herein after referred to as the Regulations).

- 1. Axis Securities Ltd. (ASL) is a SEBI Registered Research Analyst having registration no. INH000000297. ASL, the Research Entity (RE) as defined in the Regulations, is engaged in the business of providing Stock broking services, Depository participant services & distribution of various financial products. ASL is a subsidiary company of Axis Bank Ltd. Axis Bank Ltd. is a listed public company and one of India's largest private sector bank and has its various subsidiaries engaged in businesses of Asset management, NBFC, Merchant Banking, Trusteeship, Venture Capital, Stock Broking, the details in respect of which are available on www.axisbank.com.
- 2. ASL is registered with the Securities & Exchange Board of India (SEBI) for its stock broking & Depository participant business activities and with the Association of Mutual Funds of India (AMFI) for distribution of financial products and also registered with IRDA as a corporate agent for insurance business activity.
- 3. ASL has no material adverse disciplinary history as on the date of publication of this report.
- 4. I/We, authors (Research team) and the name/s subscribed to this report, hereby certify that all of the views expressed in this research report accurately reflect my/our views about the subject issuer(s) or securities. I/We (Research Analyst) also certify that no part of my/our compensation was, is, or will be directly or indirectly related to the specific recommendation(s) or view(s) in this report. I/we or my/our relative or ASL or its Associate does not have any financial interest in the subject company. Also I/we or my/our relative or ASL or its Associates may have beneficial ownership of 1% or more in the subject company at the end of the month immediately preceding the date of publication of the Research Report. Since associates of ASL are engaged in various financial service businesses, they might have financial interests or beneficial ownership in various companies including the subject company/companies mentioned in this report. I/we or my/our relative or ASL or its associate does not have any material conflict of interest. I/we have not served as director / officer,employee, etc. in the subject company in the last 12-month period.

#### Research Team

Sr. No	Name	Designation	E-mail
1	Rajesh Palviya	Technical & Derivative Analyst - (Head)	rajesh.palviya@axissecurities.in
2	Rahil Vora	Derivative Analyst	rahil.vora@axissecurities.in
3	Hemang.Gor	Derivative Analyst	hemang.gor@axissecurities.in

- 5. ASL or its Associates has not received any compensation from the subject company in the past twelve months. I/We or ASL or its Associate has not been engaged in market making activity for the subject company.
- 6. In the last 12-month period ending on the last day of the month immediately preceding the date of publication of this research report, ASL or any of its associates may have:
  - i. Received compensation for investment banking, merchant banking or stock broking services or for any other services from the subject company of this research report and / or;
  - ii. Managed or co-managed public offering of the securities from the subject company of this research report and / or;
  - iii. Received compensation for products or services other than investment banking, merchant banking or stock broking services from the subject company of this research report;

ASL or any of its associates have not received compensation or other benefits from the subject company of this research report or any other third-party in connection with this report.

#### Term& Conditions:

This report has been prepared by ASL and is meant for sole use by the recipient and not for circulation. The report and information contained herein is strictly confidential and may not be altered in any way, transmitted to, copied or distributed, in part or in whole, to any other person or to the media or reproduced in any form, without prior written consent of ASL. The report is based on the facts, figures and information that are considered true, correct, reliable and accurate. The intent of this report is not recommendatory in nature. The information is obtained from publicly available media or other sources believed to be reliable. Such information has not been independently verified and no guaranty, representation of warranty, express or implied, is made as to its accuracy, completeness or correctness. All such information and opinions are subject to change without notice. The report is prepared solely for informational purpose and does not constitute an offer document or solicitation of offer to buy or sell or subscribe for securities or other financial instruments for the clients. Though disseminated to all the customers simultaneously, not all customers may receive this report at the same time. ASL will not treat recipients as customers by virtue of their receiving this report.

## **Daily Derivative Report**

06<sup>TH</sup> Nov 2023

#### Disclaimer:

Nothing in this report constitutes investment, legal, accounting and tax advice or a representation that any investment or strategy is suitable or appropriate to the recipient's specific circumstances. The securities and strategies discussed and opinions expressed, if any, in this report may not be suitable for all investors, who must make their own investment decisions, based on their own investment objectives, financial positions and needs of specific recipient.

This report may not be taken in substitution for the exercise of independent judgment by any recipient. Each recipient of this report should make such investigations as it deems necessary to arrive at an independent evaluation of an investment in the securities of companies referred to in this report (including the merits and risks involved), and should consult its own advisors to determine the merits and risks of such an investment. Certain transactions, including those involving futures, options and other derivatives as well as non-investment grade securities involve substantial risk and are not suitable for all investors. ASL, its directors, analysts or employees do not take any responsibility, financial or otherwise, of the losses or the damages sustained due to the investments made or any action taken on basis of this report, including but not restricted to, fluctuation in the prices of shares and bonds, changes in the currency rates, diminution in the NAVs, reduction in the dividend or income, etc. Past performance is not necessarily a guide to future performance. Investors are advised to see Risk Disclosure Document to understand the risks associated before investing in the securities markets. Actual results may differ materially from those set forth in projections. Forward-looking statements are not predictions and may be subject to change without notice.

ASL and its affiliated companies, their directors and employees may; (a) from time to time, have long or short position(s) in, and buy or sell the securities of the company(ies) mentioned herein or (b) be engaged in any other transaction involving such securities or earn brokerage or other compensation or act as a market maker in the financial instruments of the company(ies) discussed herein or act as an advisor or investment banker, lender/borrower to such company(ies) or may have any other potential conflict of interests with respect to any recommendation and other related information and opinions. Each of these entities functions as a separate, distinct and independent of each other. The recipient should take this into account before interpreting this document.

ASL and / or its affiliates do and seek to do business including investment banking with companies covered in its research reports. As a result, the recipients of this report should be aware that ASL may have a potential conflict of interest that may affect the objectivity of this report. Compensation of Research Analysts is not based on any specific merchant banking, investment banking or brokerage service transactions. ASL may have issued other reports that are inconsistent with and reach different conclusion from the information presented in this report.

Neither this report nor any copy of it may be taken or transmitted into the United State (to U.S. Persons), Canada, or Japan or distributed, directly or indirectly, in the United States or Canada or distributed or redistributed in Japan or to any resident thereof. If this report is inadvertently sent or has reached any individual in such country, especially, USA, the same may be ignored and brought to the attention of the sender. This report is not directed or intended for distribution to, or use by, any person or entity who is a citizen or resident of or located in any locality, state, country or other jurisdiction, where such distribution, publication, availability or use would be contrary to law, regulation or which would subject ASL to any registration or licensing requirement within such jurisdiction. The securities described herein may or may not be eligible for sale in all jurisdictions or to certain category of investors.

The Disclosures of Interest Statement incorporated in this document is provided solely to enhance the transparency and should not be treated as endorsement of the views expressed in the report. The Company reserves the right to make modifications and alternations to this document as may be required from time to time without any prior notice. The views expressed are those of the analyst(s) and the Company may or may not subscribe to all the views expressed therein.

#### Copyright in this document vests with Axis Securities Limited.

Axis Securities Limited, SEBI Single Reg. No.- NSE, BSE & MSEI – INZ000161633, ARN No. 64610, CDSL-IN-DP-CDSL-693-2013, SEBI-Research Analyst Reg. No. INH 000000297, SEBI Portfolio Manager Reg. No.- INP000000654, Main/Dealing off.- Axis Securities Ltd, Unit No.1001, 10th Floor, Level-6, Q2 Building, Aurum, Q Parc, Plot No. 4/1, TTC, Thane – Belapur Road, Ghansoli, Navi Mumbai. – 400 710., Regd. off.- Axis House,8th Floor, Wadia International Centre, PandurangBudhkar Marg, Worli, Mumbai – 400 025. Compliance Officer: Jatin Sanghani, Email: compliance.officer@axisdirect.in, Tel No: 022-49212706



